
ES-P-LFSH1430

HYDROGUARD * XP Hi/Lo Master Tempering Valves Series LFSH1430

Product Specification

Features ■

- Lead Free* brass body and checkstops for durability and to comply with Lead Free* installation requirements.
- Valve utilizes paraffin-based advanced thermal actuation technology to sense and adjust outlet temperature
- Dirt and lime resistant poppet and seat design
- · Virtual shutoff if supply pressure fails
- Vandal-resistant locking mechanism to secure temperature setting
- Factory tested
- Rotatable union triple-duty checkstops
- Rough bronze and chrome finishes









Advanced Thermal Activation

Specifications ■

Connections...... See chart on reverse

Maximum Hot Water Supply Temperature ... 200°F (93°C)

Minimum Hot Water Supply Temperature 5°F (3°C) above set point**

Minimum Flow*** 0.5 gpm (1.9 lpm)

Maximum Operating Pressure 125 psi (861 kPa)

Temperature Adjustment Range Standard 90 – 160°F (32 – 71°C)

Low $60 - 90^{\circ}F (16 - 32^{\circ}C)$

Hot Water Inlet Temperature Range 120 – 180°F (49 – 82°C)

Cold Water Inlet Temperature Range 40 – 80°F (4 – 27°C)

Capacity

	Flow Capacity at 50-50 Mixed Ratio								
		Pressure Drop Across Valve							
Model	Min. Flow		5psi	10psi	20psi	30psi	45psi	60psi	70psi
	to ASSE 1017	Cv	(34 kPa)	(69 kPa)	(138 kPa)	(207 kPa)	(310 kPa)	(414 kPa)	(517 kPa)
LFSH1432	1 gpm	8.54	19 gpm	27 gpm	38 gpm	47 gpm	57 gpm	66 gpm	71 gpm
	4 lpm	0.34	72 lpm	102 lpm	144 lpm	178 lpm	216 lpm	250 lpm	269 lpm
LFSH1434	1 gpm	19.00	42 gpm	60 gpm	85 gpm	104 gpm	127 gpm	147 gpm	159 gpm
	4 lpm	13.00	159 lpm	227 lpm	322 lpm	394 lpm	481 lpm	556 lpm	602 lpm
LFSH1435	5 gpm	30.00	67 gpm	95 gpm	134 gpm	164 gpm	201 gpm	232 gpm	251 gpm
	19 lpm		254 lpm	341 lpm	507 lpm	621 lpm	761 lpm	878 lpm	950 lpm

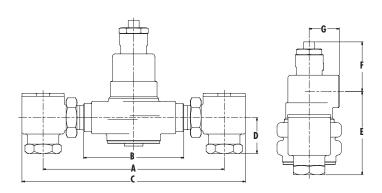
POWERS

^{*} The wetted surface of this product contacted by consumable water contains less than one quarter of one percent (0.25%) of lead by weight.

** With equal pressure

^{***} Minimum flow when the valve is installed at or near hot water source w/recirculated tempered water with a properly sized continuously operating recirculating pump

Dimensions ■



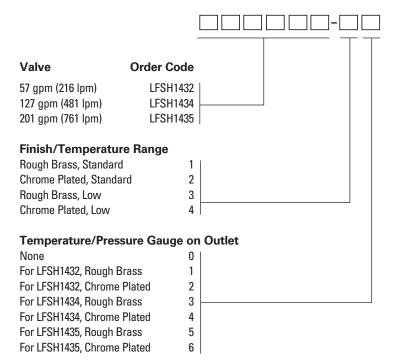
Valve	A	В	C	D	E	F	G
LFSH1432	9-7/16"	4-3/4"	11-5/8"	1-7/8"	4"	3-1/4"	1-5/8"
	(240)	(121)	(295)	(48)	(102)	(83)	(41)
LFSH1434	12-1/4"	7"	15-1/4"	2-1/2"	5-3/4"	3-1/2"	2-1/16"
	(311)	(178)	(387)	(64)	(146)	(89)	(52)
L FCU140F	15-5/8"	7-1/8"	19-1/4"	2-3/4"	7-7/8"	4-3/8"	2-3/8"
LFSH1435	(397)	(181)	(489)	(70)	(200)	(111)	(60)

Valve	Inlets NPT	Outlet NPT
LFSH1432	3/4"	1"
LFSH1434	1-1/4"	1-1/2"
LFSH1435	2"	2"

Note:

Dimensions are shown ±1/4"
Dimensions in brackets are in mm.

Ordering Information •



Recirculation Piping Diagram

Please see Piping Diagram Section of this catalog.

Typical Specification ■

Single-valve Hi/Lo shall feature paraffin-based, thermal actuation technology for precise temperature control. Valve shall be listed to ASSE 1017 and CSA B125 and have an approach temperature of 5°F (3°C). Valve shall have an outlet temperature range from 90° – 160°F (32 – 71°C) with a lockable temperature-setting feature. Valve shall be constructed using Lead Free* brass material which shall comply with state codes and standards, where applicable, requiring reduced lead content and feature a single-seat design for positive shutoff. Valves shall come standard with union check stops. Minimum flows to ASSE 1017 shall be LFSH1432 (1.0 gpm) (4 Lpm), LFSH1434 (1.0 gpm) (4 Lpm), LFSH1435 (5.0 gpm) (19 Lpm).

Single-valve Hi/Lo shall be of Powers Series LFSH1430. Any alternate must have a written approval prior to bidding.

Project: Contractor: Architect/Engineer:



POWERS

A Watts Water Technologies Company

ES-P-LFSH1430 1406 © 2014 Powers